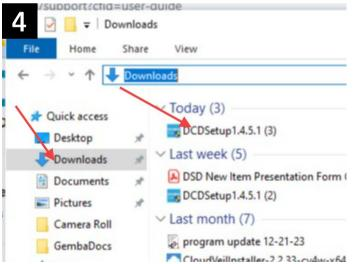


Installing Dymo Connect Software

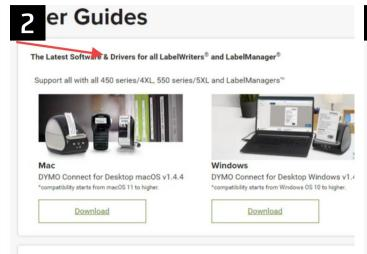




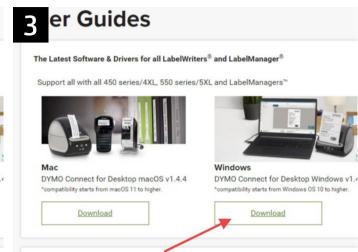
Go to -> https://www.dymo.com/support?cfid=user-guide



Navigate to Downloads on your computer. Double click DCDSetup. Click through all the prompts to install the program.



Click on Latest Software for your appropriate label printer. LabelWriters and LabelManager is the most common.



Download the Software for Windows or Mac (Apple).